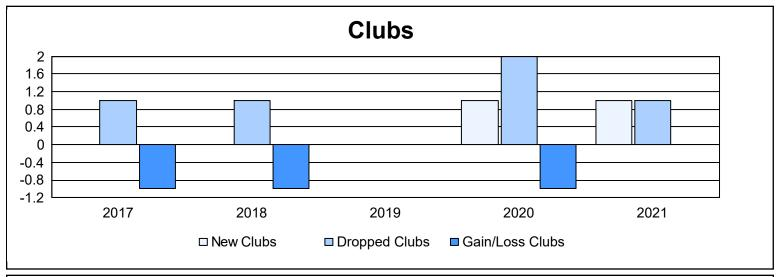
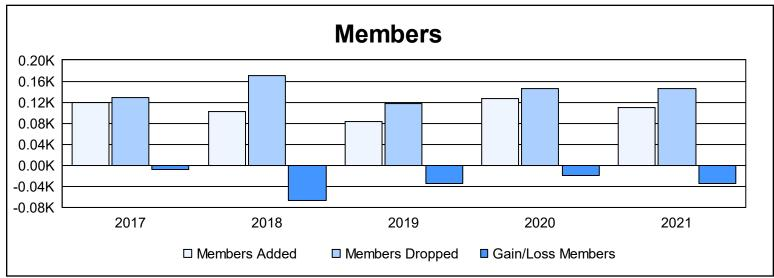
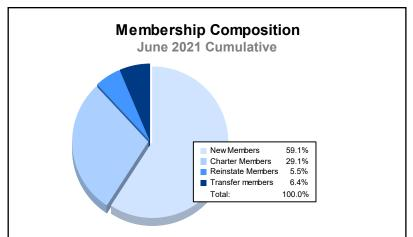
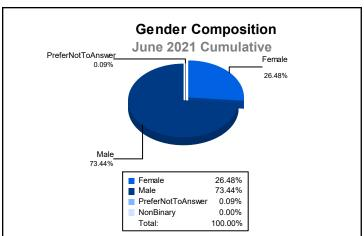
District 5 NE As of June 2021 Cumulative

Year	New Clubs	Dropped Clubs	Gain/ Loss Clubs	New Members	Charter Members	Reinstate Members	Transfer Members	Total Member Added	Total Members Dropped	Gain/ Loss Members
2016-2017	0	1	-1	114	0	2	4	120	129	-9
2017-2018	0	1	-1	93	0	4	6	103	170	-67
2018-2019	0	0	0	75	0	1	7	83	118	-35
2019-2020	1	2	-1	76	35	7	8	126	146	-20
2020-2021	1	1	0	65	32	6	7	110	145	-35
Average	0	1	-1	85	13	4	6	108	142	-33









MBR0065 Page 2 of 2 5/10/2022 2:53:33AM